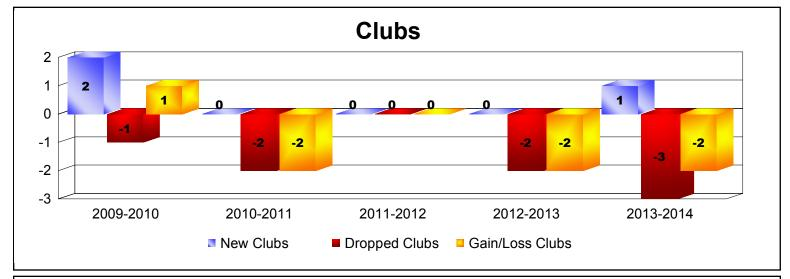
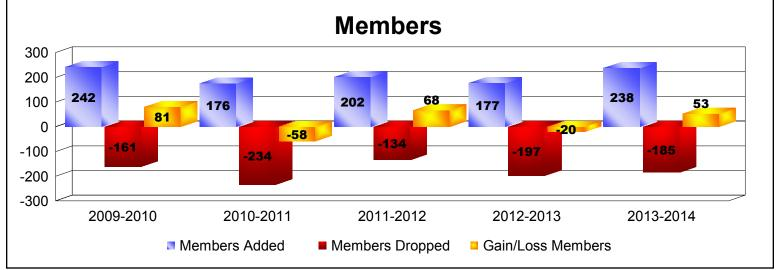
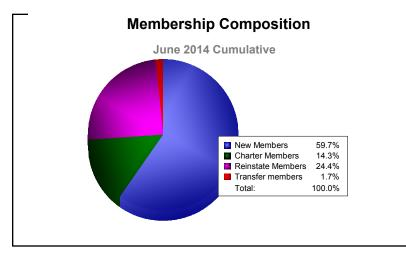
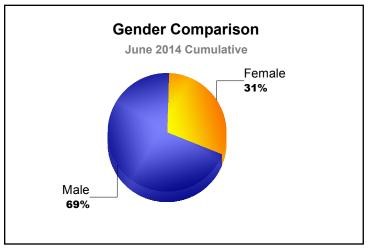
District LC 11 As of June 2014 Cumulative

Year	New Clubs	Dropped Clubs	Gain/ Loss Clubs	New Members	Charter Members	Reinstate Members	Transfer Members	Total Member Added	Total Members Dropped	Gain/ Loss Members
2009-2010	2	-1	1	137	53	52	0	242	-161	81
2010-2011	0	-2	-2	155	0	17	4	176	-234	-58
2011-2012	0	0	0	186	0	6	10	202	-134	68
2012-2013	0	-2	-2	170	0	4	3	177	-197	-20
2013-2014	1	-3	-2	142	34	58	4	238	-185	53
Average	1	-2	-1	158	17	27	4	207	-182	25









MBR0065 Page 1 of 1 9/2/2014 12:29:17PM